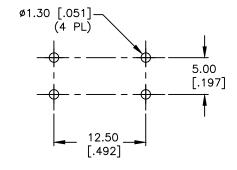
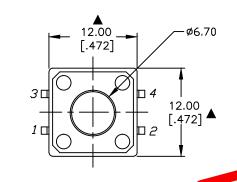
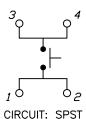
SHEET 1 OF 1



RECOMMENDED P.C.B. LAYOUT







0.50 [.020] Max. 3.50 1.00 x 0.30 THK. [.138] TYP. 5.00 [.197] TYP.

NOTES:

- 1. ALL DIMENSIONS IN MM [INCH] 2. GENERAL TOLERANCE: $X.\bar{X}=\pm0.4$
- $X.XX = \pm 0.25$
- 3. TERM. NOS. FOR REF. ONLY
- ▲ 4. RATING: 50mA, @12V DC
- 5. TRAVEL: 0.30±0.15mm
- ▲ 6. OPERATING FORCE: 160±50gf
 7. CONTACT RESISTANCE: 100 mILLIOHMS Max.
 - 8. ELECTRICAL LIFE: 100,000 CYCLES MIN. 9. A DENOTES CRITICAL PARAMETER.

Α	13347	RELEASED FOR PRODUCTION	8/5/03	AR	
REV.	ECN No.	DESCRIPTIΩN	DATE	CHKD	

THE INFORMATION CONTAINED IN THIS DOCUMENT IS PROPRIETARY TO E-SWITCH AND IS NOT TO BE COPIED OR TRANSFERRED

	E -SWITCH
TITLE	

TL1100BF160Q

SCALE 8/5/03 2:1

AR

DWG P001113 REV Α